INZ 1017



Visitor Visa Application

for a temporary stay in New Zealand

Refer to the Visitor Visa Guide

The Visitor Visa Guide (INZ 1018) contains important information about the requirements for a visitor visa and how to complete this form. It can be downloaded from www.immigration.govt.nz/forms.

Documents required

Use the checklist on page 2 of this form to find out which documents you must provide. If you have not provided the correct documents, we will return your application.

Including your family

You can use this form to apply for a visa for a single person or a family. Family may include a principal applicant, partner and dependent children under 20.

Immigration Advisers Licensing Act 2007

Under the Immigration Advisers Licensing Act 2007 it is an offence to provide immigration advice without being licensed or exempt. If your immigration adviser is not licensed when they should be, Immigration New Zealand will return your application.

For more information and to view the register of licensed advisers, go to the Immigration Advisers Authority website www.iaa.govt.nz or email info@iaa.govt.nz.

Lawyers provide immigration advice and are exempt from licensing under the Immigration Advisers Licensing Act 2007.

For more information and to view the register of immigration lawyers, go to the New Zealand Law Society website www.lawsociety.org.nz.

When filling in this form, please write clearly in English using CAPITAL LETTERS.

Ap	plication checklist
	All applicants must provide:
	Completed, signed application form.
	Appropriate fee.
	Two passport-sized colour photographs for everyone included in the application.
	Passport or travel document for everyone included in the application.
	Medical or chest X-ray certificates if required by Section E: Health for everyone included in the application.
	Evidence of financial support consisting of:
	• a completed <i>Sponsorship Form For Temporary</i> Entry (INZ 1025), or
	evidence showing you have sufficient funds in your name to support yourself.
	Evidence that you have the means to leave New Zealand consisting of:
	• a completed Sponsorship Form For Temporary Entry (INZ 1025), or
	• pre-purchased travel out of New Zealand, or
	evidence showing you have sufficient funds in your name to purchase travel out of New Zealand.
	If your partner and/or dependent children are included in this application:
	evidence of your relationship with your partner and evidence that you are currently living together in a genuine and stable partnership and/or
	evidence that you are the parent or legal guardian of the children included in this application

	Applicants for spe	cific	visa types must provide the
	docu	ment	s listed below.
App	olicants who are		Must provide
	Tourists or visiting family or friends		Evidence that you are a bona fide visitor, for example:
			 evidence that you intend to return to your home country at the end of your stay
			 evidence that you are genuinely visiting for the purpose of holidaying, sightseeing or visiting family or friends
			Evidence of onward travel arrangements out of New Zealand.
	Visiting for		Evidence of your employment
	business		Evidence of the business you will undertake in New Zealand

Guardians of students	Evidence that you are the parent or legal guardian of the student you are accompanying and evidence you provided care for the student in your home country.
Dependent children of New Zealand citizens,	Evidence of your relationship with your parent or legal guardian.
residents, or temporary visa holders	If you are a dependent child of an Essential Skills visa holder, evidence that your parent meets the minimum income threshold.
	If you are a dependent child of a Religious worker visa holder, either:
	evidence that your parent meets the minimum income threshold, or
	• a completed Sponsorship Form For Religious Workers (INZ 1190) indicating that the religious organisation sponsoring my parent will
	support me.
Parents and grandparents of New Zealand citizens or residents	Sponsorship Form for Temporary Entry (INZ 1025) completed by your New Zealand child or grandchild.
	Evidence of your relationship with your child or grandchild.

Note: Detailed information about the type of documents you should provide in support of your application is available from the Immigration New Zealand branch where your application will be processed. Go to www.immigration.govt.nz/contactus and select the appropriate branch.

If your circumstances are not covered in the above list, refer to the Immigration New Zealand website, www.immigration.govt.nz/visit, or the Immigration New Zealand Operational Manual, www.immigration.govt.nz/opsmanual, for information about the documents you must provide.

Returning your documents	
Please tick one of the following options	
Please return all documents to me by secure post at the address given at B3.	
I wish to collect my documents when ready. Note: This option is not available in all branches, see your branch website at www.immigration.govt.nz/contactus to check if you can collect your documents	

E USE ONLY Client no.:	Date received:	/ /	Application no.:	
nich type of visitor visa are you a General (tourist)	applying for?	grandparent 🔲 (Guardian of a student	
Castian A Daineiral and	icant's nanconal datails			
e photographs must be less thrite your full name on the back	e photographs of yourself here. nan six months old. of both photographs. uestions in this section, see 'Completing			
Name as shown in passport		4.5cm	4.5cm	
Family/last name				
Given/first name(s)		3.5	cm 3.5	5cm
	rs Ms Miss Dr o	ther (specify)		
Gender Male Femal	e A5 Date of birth	DJMIMJEYIYIYI	Υ	
Town/city of birth				
Country of birth				
Passport details				
Number				
Country			Expiry date	MILYIYIYIY
Other citizenships you hold				
Partnership status	Single Married/in civil union]Separated]Engaged	Partner Widowed	Divorced
Section B Contact deta	ils			
Your current residential add				
		elephone (mobile)	[
Address Telephone (landline)	Тє			
Address Telephone (landline) Email	Te	elephone (mobile)		
Address Telephone (landline) Email If you are currently in New 2	Тє	elephone (mobile)		

В3	Name and address for a survival action about this area	I:E:		
ы	Name and address for communication about this app Same as address at B1, or as below	ilication.		
	Family/last name	Given/fi	rst name(s)	
			r sc name(s)	
	Company name (if applicable) and address			
	Telephone (daytime)	Telep	hone (evening)	
	Email			
B4	Do you authorise the person stated at B3 to act on y	our behalf	? Yes No	
B 5	Have you received immigration advice on this applicat	tion?		
_ 0	You can find a definition of immigration advice at www.immigration	n.govt.nz/advi	ce.	
v	Yes Make sure that your immigration adviser completes Section			
	□No			
В6	Names and addresses of any friends, relatives, or cor	ntacts you	have in New Zealand	l (if applicable)
	Name			
	Address			
	Relationship		Doto of binth	(if kn own)
	neiacionship		Date of birth	(if known)
	Name			
	Address			
	Relationship		Date of birth	(if known) $\left[\begin{bmatrix} D & D & D & M & M & D & M & M & M & M &$
В7	List all periods of employment, including self-employr	nent		
	Date from Date to Name of em	ployer	Location	Type of work/occupation/job title

Date from (DD/MM/YY)	Date to (DD/MM/YY)	Name of employer	Location	Type of work/occupation/job title
/ /	/ /			
/ /	/ /			
/ /	/ /			
/ /	/ /			
/ /	/ /			

Section C Partner's personal details

If you selected 'Married/in civil union', 'Partner' or 'Engaged' in question [49], you must complete this section, whether or not your partner is travelling with you.

If applicable, attach two colour passport-size photographs of your partner here. The photographs must be less than six months old. Write your partner's full name on the back of both photographs. Partner's name as shown in passport Family/last name 4.5cm 4.5cm Given/first name(s) 3.5cm Other names your partner is known by or has ever been known by For more information about this question, see 'Completing Sections A, C, and D: Personal details' in the Visitor Visa Guide. Partner's date of birth Partner's gender Male Female Partner's town/city of birth Partner's country of birth Partner's passport details Number Expiry date DIDIMINITY YAYA Country For more information about this question, see 'Completing Sections A, C, and D: Personal details' in the Visitor Visa Guide. Other citizenships your partner holds Is your partner included in this application? Yes No

Section D Dependent children's personal details

You must complete this section with the details of each dependent child included in this application. If you wish to include more than four dependent children in your application, use the form Additional Dependents for a Visitor Visa (INZ 1205).

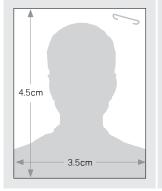
Dependent child one

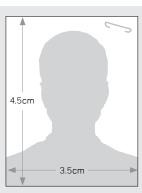
Attach **two** recent colour passport-size photographs of the child here. The photographs must be less than six months old. Write the child's full name on the back of both photographs.

Child's name as shown in passport

Family/last name

Given/first name(s)





Child's gender Male Female D3 Child's date of birth D1016M1M1641414

D4 Child's country of birth

Child's passport details

Country

Expiry date DIDIMIMICATION

Other citizenships child holds

For more information about this question, see 'Completing Sections A, C, and D: Personal details' in the Visitor Visa Guide.

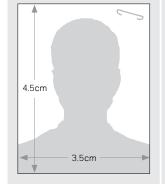
Dependent child two

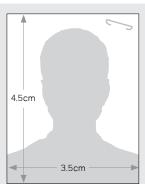
Number

Attach **two** recent passport-size photographs of the child here. The photograph must be less than six months old. Write the child's full name on the back of both photographs.

Child's name as shown in passport
Family/last name

Given/first name(s)





D8 Child's gender Male Female D9 Child's date of birth DIDIMINITY Y

D10 Child's country of birth

O11 Child's passport details

Number

Country

Other citizenships child holds

Expiry date DIDIMIMICYTYTY

Dependent child three Attach two recent passport-size photographs of the child here. The photographs must be less than six months old.		
Write the child's full name on the back of both photographs.		
Child's name as shown in passport	4.5cm	4.5cm
Family/last name		
Given/first name(s)	3.5cm	3.5cm
D14 Child's gender Male Female D15 Child's date of birt	h DIDJIMIMJY IYIY	
D16 Child's country of birth		
D17 Child's passport details		
Number		
Country	Expiry da	ite DIDUMIMUYIYIYIY
Other citizenships child holds		
Dependent child four Attach two recent passport-size photographs of the child here. The photograph must be less than six months old. Write the child's full name on the back of both photographs. D19 Child's name as shown in passport Family/last name Given/first name(s)	4.5cm 3.5cm	4.5cm
D20 Child's gender Male Female D21 Child's date of birt D22 Child's country of birth D23 Child's passport details Number	ch DIDJEMIMJEYIYIYIY	
Country	Expiry da	te DIDIMIMICALA
Other citizenships child holds		

Se	ction E Health
0	For more information about the questions in this section, see 'Completing Section E: Health' in the Visitor Visa Guide.
E1	Do you or any person included in this application have tuberculosis (TB)?
E2	Do you or any person included in this application have any medical condition that requires, or may require, one of the following during your stay in New Zealand?
	 Renal dialysis
E3	If you have answered Yes to any of the questions in 🛍 and 😥, please provide details.
E4	Are you or any person included in this application pregnant?
	Yes Date the pregnant applicant is due to give birth DDDDMMMYYYYYY Go to E5 No Go to E6
E 5	If the applicant who is pregnant intends to give birth in New Zealand, please indicate how the cost of maternity health services will be paid for and provide the relevant evidence.
	☐ Not applicable as the applicant who is pregnant does not intend to give birth in New Zealand.
	The applicant who is pregnant is, or will be eligible for publicly funded maternity health services and has provided evidence of her eligibility.
	☐ The applicant who is pregnant will cover the cost of maternity health services and has attached copies (not originals) that they have at least NZ\$9000 of funds available.
	☐ The sponsor of the applicant who is pregnant has guaranteed to cover the cost and a completed <i>Sponsorship Form for Temporary Entry (INZ 1025)</i> is attached.
Med	dical certificates you must provide
to pi	ct the appropriate option to indicate whether you and the other people included in this application are required rovide medical certificates. Medical certificates must be less than three months old when you submit them to igration New Zealand
E 6	Are you applying for a parent/grandparent visitor visa?
	Yes You must complete a General Medical Certificate (INZ 1007) and Chest X-Ray Certificate (INZ 1096). Go to
	No Go to [5].
E 7	Will you be in New Zealand for more than six months in total?
	Yes You may have to provide a General Medical Certificate (INZ 1007) or Chest X-ray Certificate (INZ 1096) if indicated at E8.
	No You do not have to provide a chest X-ray certificate or a medical certificate. Go to Section F: Character
E8	How long do you intend to stay in New Zealand? If you are in New Zealand, this includes time you have already spent here.
	More than six months but not more than 12 months. You must provide a Chest X-ray Certificate (INZ 1096) if you are from a place that is not listed as having a low incidence of tuberculosis. See notes below [59], then go to [510].
	More than 12 months. You must provide a General Medical Certificate (INZ 1007) and a Chest X-ray Certificate (INZ 1096).

E 9	Are you applying for a visitor visa as the dependent child of a New Zealand citizen or resident?
	Yes You may be able to provide a Limited Medical Certificate (INZ 1201) rather than a General Medical Certificate (INZ 1007).
	Refer to the Visitor Visa Guide (INZ 1018) for further information. See notes below, then go to [E10].
	No See notes below, then go to E10.
	Notes:
	• Refer to Completing Section E: Health in the Visitor Visa Guide (INZ 1018) for the 'List of countries, areas and territories with a low incidence of tuberculosis'.
	 Pregnant women and children under the age of 11 are not required to have an X-ray, unless a special report is required. You do not need to provide a chest X-ray certificate if you have provided one which was issued less than 36 months ago, with a previous Immigration New Zealand application, unless your health has deteriorated since your previous certificate was issued, or unless you have spent six consecutive months since your previous certificate was issued, in a place not listed as having a low incidence of tuberculosis.
	 You do not need to provide a medical certificate if you have provided one which was issued less than 36 months ago, with a previous Immigration New Zealand application, unless your health has deteriorated since your previous certificate was issued.
E10	Tick the option below which applies to you:
	☐ I attach both a Chest X-ray Certificate (INZ 1096) and a General Medical Certificate (INZ 1007) or a Limited Medical Certificate (INZ 1201). Go to Section F: Character.
	☐ I have attached only a <i>Chest X-ray Certificate (INZ 1096)</i> because:
	☐ I am staying between six to 12 months and I am from, or have visited for more than three months, a place that is not listed as having a low incidence of tuberculosis, or
	☐ I have previously provided a chest X-ray certificate; however:
	it was dated by the radiologist more than 36 months ago, or
	my health has deteriorated since my last certificate was issued, or
	I have spent six consecutive months since my previous certificate was issued, in a place not listed as having a low incidence of tuberculosis. Go to Section F: Character.
	I am required to provide a <i>Chest X-ray Certificate (INZ 1096)</i> , however, as I am pregnant or under 11 years of age, I am not required to have an X-ray; and:
	I am not required to provide a <i>General Medical Certificate (INZ 1007)</i> at this stage; or
	☐ I have therefore provided only a <i>General Medical Certificate</i> (INZ 1007) or a <i>Limited Medical Certificate</i> (INZ 1201). Go to Section F: Character.
	☐ I attach only a <i>General Medical Certificate (INZ 1007)</i> or a <i>Limited Medical Certificate (INZ 1201)</i> because I have previously provided a medical certificate, however:
	\square it was dated by the medical examiner more than 36 months ago; or
	my health has deteriorated since my last certificate was issued. Go to Section F: Character
	I do not have to provide a Chest X-ray Certificate (INZ 1096) and either a General Medical Certificate (INZ 1007) or a Limited Medical Certificate (INZ 1201) at this stage because:
	 I have provided a medical certificate and chest X-ray certificate which were issued less than 36 months ago, with a previous Immigration New Zealand application; and
	my health has not deteriorated; and
	• I have not spent six consecutive months in a place which is not listed as having a low incidence of tuberculosis since my previous certificate was issued. Go to Section F: Character

Section F	Characte
A 11 12 1	

For mor	e information about the questions in this section, see 'Completing Section F: Character' in the <i>Visitor Visa Guide</i> .
-	ou, or any other person included in this application, ever been convicted for any offence(s) against the law i Intry, including New Zealand?
Yes	
Δre voi	currently:
,	rinvestigation Yes No
	ed for questioning Yes No
	g charges Yes No
	offence(s) against the law in any country, including New Zealand?
Have vo	ou or any other person included in this application been:
depoi	
•	ded (refused entry) Yes No
	ed a visa Yes No
• remo	ved Yes No
from a	ny country?
paper i	f necessary.
paper i	
paper i	ave answered Yes to any of the questions in 🖪 to 🖪 , provide details below. Continue on a separate piece of necessary.
	f necessary.
ction (r necessary. Visa type
etion (Finecessary. Visa type outside New Zealand?
etion (Finecessary. Visa type outside New Zealand? Estimated date of arrival in New Zealand DIDIMIMITY Y Y Y Y
etion (Finecessary. Visa type outside New Zealand?
etion (Finecessary. Visa type outside New Zealand? Estimated date of arrival in New Zealand DIDIMIMITY Y Y Y Y
Are you Yes	Visa type outside New Zealand? Estimated date of arrival in New Zealand DIDIMIMICALLY IN THE STATE OF THE
Are you Yes	Visa type outside New Zealand? Estimated date of arrival in New Zealand DIDIMINITY YIY Estimated date of departure from New Zealand DIDIMINITY YIY Estimated date of departure from New Zealand DIDIMINITY YIY Estimated date of departure from New Zealand DIDIMINITY YIY Estimated date of departure from New Zealand
Are you Yes	Visa type outside New Zealand? Estimated date of arrival in New Zealand Estimated date of departure from New Zealan
Are you Yes No If you a	Visa type outside New Zealand? Estimated date of arrival in New Zealand Estimated date of departure from New Zealan
Are you Yes No If you a	Visa type outside New Zealand? Estimated date of arrival in New Zealand Estimated date of departure from New Zealan
Are you Yes No If you a	Visa type outside New Zealand? Estimated date of arrival in New Zealand Estimated date of departure from New Zealan

§ See the Visitor Visa Guide (INZ 1018) for more information about the restrictions imposed on limited visas.

G4	Is your visa application dependent on another person who is either in New Zealand or holds a visa to be in New Zealand?						
	No Go to Section H: Financial support while you are in New Zealand.						
	Yes Indicate the relationship with the other person. Note you must provide evidence of that relationship.						
	I am the guardian of a student visa holder.						
	I am the parent or grandparent of a New Zealand citizen or resident who has sponsored me.						
	I am the dependent child of a New Zealand citizen, resident or temporary visa holder.						
	Other (specify)						
	Please provide details of the other person:						
	Family/last name Given/first name(s)						
	Date of birth DIDJEMINJEYIYIY						
Se	ection H Financial support while you are in New Zealand						
0	For more information about this section and acceptable evidence of funds, see 'Completing Section H: Financial support while you are in New Zealand' in the Visitor Visa Guide.						
Н1	Are you using your own funds for your visit to New Zealand or are you being sponsored?						
	Own funds – attach copies of evidence you have sufficient funds* to support yourself and evidence you either have made onward travel arrangements out of New Zealand or have sufficient funds to leave New Zealand.						
	Sponsored – attach completed Sponsorship Form for Temporary Entry (INZ 1025).						

^{*}Sufficient funds for support means at least NZ\$1000 per month you intend to stay in New Zealand per person included in your application, or NZ\$400 if you have accommodation. Funds must be in your own name.

Section I

Declaration by applicant

All of the people included in this application must complete this section.

I have provided true and correct answers to the questions in this form.

I will inform Immigration New Zealand of any relevant fact or change of circumstances (including a change in my employment or partnership status) that may (i) affect the decision on my application for a visa, or (ii) affect the decision to grant entry permission based on the visa for which I am applying.

I agree to leave New Zealand before my visa expires. If I remain in New Zealand after my visa has expired, I may be deported by Immigration New Zealand.

I agree that if I am not entitled to free health care in New Zealand, I will pay for any health care or medical assistance I may require in New Zealand.

I understand that if I have received immigration advice from an immigration adviser and if that immigration adviser is not licensed under the Immigration Advisers Licensing Act 2007 when they should be, Immigration New Zealand will return my application.

I authorise Immigration New Zealand to provide information about my health and my immigration status to any health service agency. I authorise any health service agency to provide information about my health to Immigration New Zealand.

I authorise Immigration New Zealand to make any necessary enquiries about information on this form and/or accompanying documentation. I authorise any agency whether in New Zealand or overseas, including but not limited to border or immigration agencies, education providers, financial institutions, foreign embassies, government authorities, health care providers, police or other law enforcement agencies, that holds information (including personal information) related to information on this application form and/or accompanying documentation to disclose that information to Immigration New Zealand, so that they can:

- make a decision on this application
- answer enquiries about my immigration status once my application has been decided.

If I am granted a visa with the condition that I accompany a student, I agree to live with that student. I understand that both the student and I may be liable for deportation if I do not meet this condition.

If I am granted a limited visa, I agree that I will leave New Zealand on or before the expiry date of that visa. If I do not

Note that a parent or guardian may sign on behalf of a child under 18 years.

Child four

Se	ection J Immigration adviser's details						
	section must be completed by the applicant's immigration adviser. If the applicant does not have an immigration ser, this section does not have to be completed.						
J1	If you are a licensed adviser, please provide your licence details.						
	Licence type						
	Licence number 2 0 Go to Section K: Declaration by person assisting the applicant						
J2	If you are exempt from licensing, tick one box below to show why you are exempt from licensing then go to Section K: Declaration by person assisting the applicant.						
	I provided immigration advice in an informal or family context only, and I did not provide the advice systematically or for a fee.						
	I have provided immigration advice in the course of my work (employed or volunteer) and that work exempts me from the requirement to be licensed. Indicate the reason for your exemption below.						
	☐ Lawyer with current New Zealand practicing certificate ☐ Community Law Centre ☐ Citizens Advice Bureau						
	☐ New Zealand Member of Parliament or staff ☐ New Zealand public servant ☐ Foreign Diplomatic/Consular						
	See www.immigration.govt.nz/adviserlicensing for more information about who is exempt from licensing.						
Se	ection K Declaration by person assisting the applicant						
appl sect If you and I	applicant by providing immigration advice, explaining, translating, or recording information on the form for the licant. If the applicant does not have an immigration adviser, and no one helped the applicant to fill in this form, this tion does not have to be completed. If are not exempt under the Immigration Advisers Licensing Act 2007, it is an offence for you to provide immigration advice without holding a license, mmigration New Zealand will refuse to accept your client's application. More information about immigration adviser licensing can be obtained from mmigration Advisers Authority website www.iaa.govt.nz, via email info@iaa.govt.nz or by telephone on 0508 422 422.						
Nam	ne and address of person assisting applicant. 🔲 Same as address given at 🖪, or 👚 as below.						
Fam	illy/last name Given/first name(s)						
Com	npany name (if applicable) and address						
Tele	phone (daytime) Telephone (evening)						
Fax	Email						
	derstand that after the applicant has signed this form it is an offence to change or add further information, change documents attached to the form, or attach any further documents to the form.						
seve	I note that the maximum penalty for this offence is a fine of up to NZ\$100,000 and/or a term of imprisonment of up to seven years. However, if changes are needed, the person making the changes must state on the form what information or documents have been changed and give reasons for the changes.						
	tify that the applicant asked me to help them complete this form and any additional forms. I certify that the applicant eed that the information provided was correct before signing the declaration.						
	I have assisted the applicant as an interpreter/translator						
	\square I have assisted the applicant with recording information on the form						
□ I	have assisted the applicant in another way. Specify						
	have provided immigration advice (as defined in the Immigration Advisers Licensing Act 2007) and my details in Gection J: Immigration adviser's details are correct.						
Sigr	nature of person assisting Date						

When filling in t	his form, please write clea	rly using CAPITAL LETTE	RS.		

About the information you provide

Deciding whether you are eligible for a visa

Immigration New Zealand collects the information about you on this form to decide whether you are eligible for a visitor visa or a limited visa. We may also use the information to contact you for research purposes or to advise you on immigration matters.

Collecting the information is authorised by the Immigration Act 2009 and the Immigration Regulations made under that Act. You do not have to provide the information, but if you do not we are likely to decline your application.

Deciding whether you are eligible to board a flight to New Zealand

The information we collect may also be used to determine whether you are allowed to board a flight to New Zealand. We will not share your personal information with airline check-in agents; however, we will send a boarding message to the airline check-in agent based on the information you have provided in this form.

Immigration New Zealand may also share the information you have provided with other government agencies that are entitled to it by law, or with other agencies (as you have agreed in the declaration).

You are able to ask for the information we hold about you and have any of it corrected if you think it is necessary. The address of Immigration New Zealand is PO Box 3705, Wellington, New Zealand. This is not where your application should be sent.

Other documents we may need

Sometimes we may ask for additional documents or information to consider with an application.

You may wish to send other documents or information so that we can consider it with this application. Send photocopies only (not original documents), as these documents will not be returned to you. If we need to see an original document, we will ask you to produce it later.

For more information

If you have questions about completing the form:

- see our website www.immigration.govt.nz/contactus
- phone our call centre on 0508 558 855 (within New Zealand).

Section L Paying your application fee

To find out how much the fee is and where to send your application, use our office and fees finder at www.immigration.govt.nz/fees.

Note: some offshore branches do not accept credit cards. The office and fees finder contains information about alternative methods of payment.

Your application fee
Amount you are paying:
Currency
Application number (office use only)
Preferred methods of payment
We recommend that you use one of the following methods of payment for better security and faster processing:
☐ Bank cheque/bank draft Credit card (choose one)
☐ Mastercard ☐ Visa
SWITCH card (UK only)
Name of cardholder
Card number
CVC/CVV number
Note: Your CVC/CVV number is the three-digit number found on the signature strip on the back of your credit card.
Expiry date DIMIMITY Y Y
Signature of cardholder
Date DID MIMINIYIYIY
Other methods of payment
Personal cheque. Note that we will hold your application for 10 working days to allow the cheque to be cleared.
Cash. Our New Zealand branches do not accept cash. Most of our branches outside New Zealand do not accept cash.
EFTPOS. Note this option is only available for applications lodged in person in one of our New Zealand offices.
We do not accept money orders.

\A/l	£:11: :	LL:- C	-1	باسممام مطنسين		CADITAL	LETTER
vvnen	Tilling in	. This torm	. niease	write clearly	/ USINA	LAPITAL	IFILERS

<u>newzealand</u>.govt.nz